
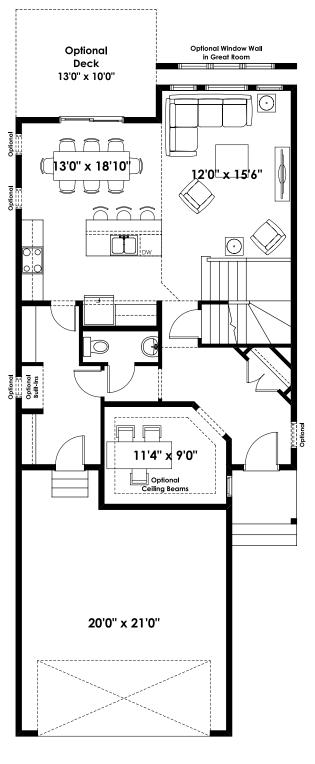
## THE HAWTHORNE

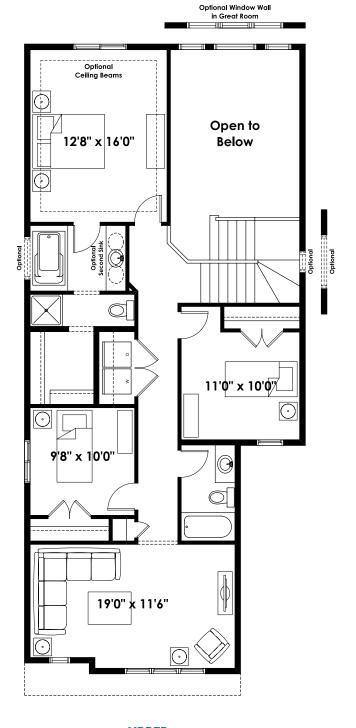
2,118+ SQ FT | 3 BED | 2.5 BATH



## **BASE FLOOR PLAN**

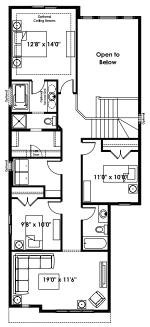




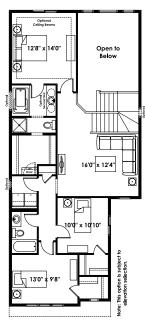


**UPPER** 1,184 SQ FT

## **FLOOR PLAN OPTIONS**



Second Floor Plan with
Laundry Room
for Hawthorne - Base Elevation
(Adds 28 Sq. Ft. to Second Floor
Must be Combined with Optional
Kitchen / Nook Extension)



Second Floor Plan with 3 Bedrooms, Loft and Laundry Room for Hawthorne - Base elevation (Adds 0 Sq. Ft. to Second Floor)



Second Floor Plan with 3 Bedrooms and Loft for Hawthorne - Base elevation (Removes 2 Sq. Ft. from Second Floor)



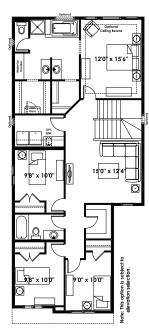
Optional Upgraded Ensuite #2 for Use with Second Floor Plan with 4 Bedrooms, Upgraded Ensuite, Loft and Laundry Room (Adds 198 Sq. Ft. to Second Floor Must be combined with Optional Kitchen/Nook Extension)



Optional Upgraded Ensuite #1 for Use with Second Floor Plan with 4 Bedrooms, Upgraded Ensuite, Loft and Laundry Room (Adds 212 Sq. Ft. to Second Floor Must be combined with Optional Kitchen/Nook Extension)



Second Floor Plan with 3 Bedrooms, Upgraded Ensuite, Loft and Laundry Room for Hawthorne - Base elevation (Adds 185 Sq. Ft. to Second Floor; Must be combined with Optional Kitchen/Nook Extension)



Second Floor Plan with 4 Bedrooms, Upgraded Ensuite, Loft and Laundry Room for Hawthorne - Base Elevation (Adds 198 Sq. Ft. to Second Floor Must be combined with Optional Kitchen/Nook Extension)



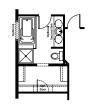
for use with Second
Floor Plan with 4 Bedrooms,
Upgraded Ensuite, Loft
and Laundry Room
(Adds 198 Sq. Ft. to Second
Floor; Must be used with
Optional Kitchen/Nook Extension)



for use with Second
Floor Plan with 4 Bedrooms,
Upgraded Ensuite, Loft
and Laundry Room
(Adds 198 Sq. Pt. to Second
Floor; Must be used with
Optional Kitchen/Nook Extension)



Partial Second Floor Plan with Optional Glass Wall Shower Walls (Adds 0 Sq. Ft. to Second Floor)



Partial Second Floor Plan with Optional Glass Shower Walls for Use with Second Floor with Laundry Room (Adds 28 Sq. Ft. to Second Floor)

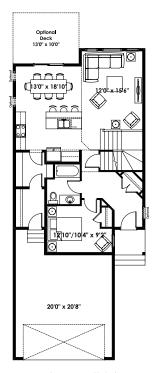


Partial Second Floor Plan with Optional 48" Shower with Glass Walls and Toilet Room for Use with Second Floor Plan with 3 Bedrooms and Loft (Removes 2 Sq. Ft. from Second Floor) (Adds 0 Sq. Ft. to Second Floor)



Partial Second Floor Plan with Optional Fourth Bedroom (Adds 200 Sq. Ft. to Second Floor)

## **FLOOR PLAN OPTIONS**



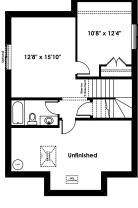
Main Floor Plan with Optional Main Floor Bedroom & 3 Piece Bathroom for Hawthorne - Base Elevation (Adds 24 Sq. Ft. to Main Floor; Adds 1'-0" to Garage Length)



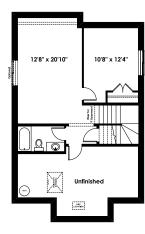
Partial Main Floor Plan with Optional Kitchen / Nook Extension (Adds 67 Sq. Ft. to Main Floor)



Partial Main Floor with Optional Spice Kitchen (Adds 17 Sq. Ft. to Main Floor)



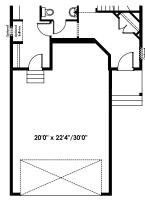
Optional Basement Room Layout 496 Sq. Ft. (Finished)



Optional Basement Room Layout for Optional Nook Extension 560 Sq. Ft. (Finished)



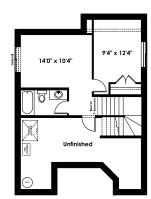
Optional Open Flex Room (Adds 0 Sq. Ft. to Main Floor)



Partial Main Floor Plan for Optional Extended Garage for Hawthorne - Base Elevation (Removes 101 Sq. Ft. From Main Floor; Deletes Flex Room)



ptional Basement Room Layo for Optional Nook Extension and Optional Extended Garage 480 Sq. Ft. (Finished)



Optional Basement Room Layout for Optional Extended Garage 416 Sa. Ft. (Finished)



Partial Main Floor Plan with Optional Side Entry (Adds 0 Sq. Ft. to Main Floor; Lot & Bylaw Permitting; Stair Winders Relocated to Opposite Side of Stair)

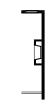
NOTE: BASEMENT STAIR UNFINISHED



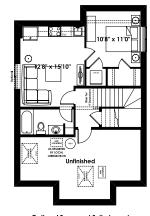
Optional Finished Stair to Basement c/w Center Wall Opening (Adds 0 Sq. Ft. to Main Floor)



Partial Main Floor Plan for use with Second Floor Options that Fill In Open to Below Area (Adds 0 Sq. Ft. to Main Floor)

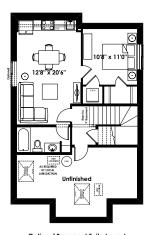


Partial Main Floor Plan with Optional Interior Fireplace (Adds 0 Sq. Ft. to Main Floor)



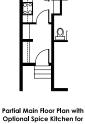
Optional Basement Suite Layout 495 Sq. Ft. (Finished Area; Must Add Optional Side Entry)

BASEMENT SUITE MAY NOT CONFORM TO ALL MUNICIPALITIES; LAND USE BY-LAW & CODE MUST BE BEVEWED PROR TO ACCEPTANCE



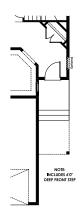
Optional Basement Suite Layout for Optional Nook Extension 559 Sq. Ft. (Finished Area; Must Add Optional Side Entry)

BASEMENT SUITE MAY NOT CONFORM TO ALL MUNICIPALITIES; LAND USE BY-LAW & CODE MUST BE

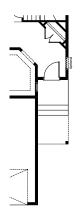


with Main Floor Bedroom & 3 Piece Bathroom (Adds 24 Sq. Ft. to Main Floor; Adds 1'-0" to Garage Length)

Partial Main Floor Plan for Hawthorne - Aspen Elevations (Adds 0 Sq. Ft. to Main Floor)



Partial Main Floor Plan for Hawthorne - Lanark Elevations (Adds 0 Sq. Ft. to Main Floor)



Partial Main Floor Plan for Hawthorne - Vermilion Elevations (Adds 0 Sq. Ft. to Main Floor)

ADDITIONAL OPTIONS